

Using research-based assessment to improve teaching in your classroom and department:

New resources on PhysPort

Sarah B. McKagan Adrian Madsen Eleanor C. Sayre





PhysPort Supporting physics teaching with research-based resources

(Formerly known as the PER User's Guide)

http://perusersguide.org

Available Now:

Resources on research-based teaching methods

Available this fall:

- Redesign and expansion of teaching methods
- New assessment resources
- New assessment data explorer



How do we do assessment in physics?

Physics classes:

- Exams
- Homework
- Teaching evaluations
- Assessment surveys

Physics departments:

- Drop-withdraw-fail rates
- Student retention
- Observations
- Assessment surveys

Focus on research-based assessment surveys

What are Research-based Assessment Instruments?

Force Concept Inventory (FCI) Force Motion Conceptual Evaluation (FMCE) and 50+ more

These are:

- Generally multiple-choice surveys
- Carefully crafted questions
- Conceptual topics across the physics curriculum
- Additionally: beliefs, problem-solving skills, affect

Research and Development Process Faculty and Site that meets Personas Department

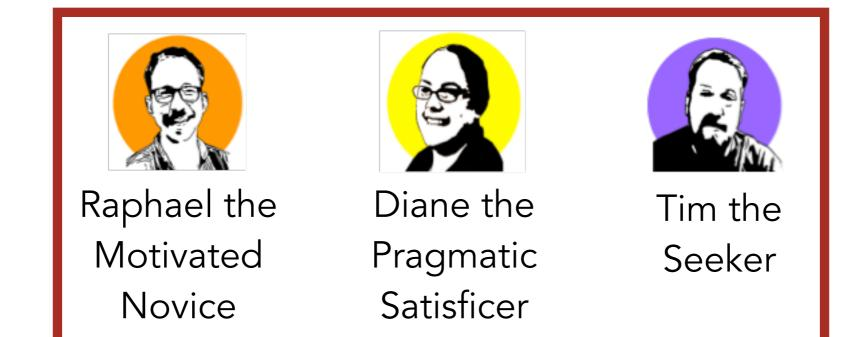
Chair Interviews

of Users

real users' needs



Paula the Skeptic





Marge the Protoresearcher

Raphael's Questions



Raphael the Motivated Novice

- Which research-based assessment should I use?
- Where do I get the assessment?
- How should I administer the assessment?
- How did I do on this assessment?
 - How do my assessment results compare to other students like mine?
 - What kind of analysis should I do and what statistics should I use?

Diane's Questions



Diane the Pragmatic Satisficer

- How do my results break down on a question-by-question basis?
- How do my results change over time?
- How do I use these results to make
 - improvements in my class and department?
 - When will I find the time to analyze my data?

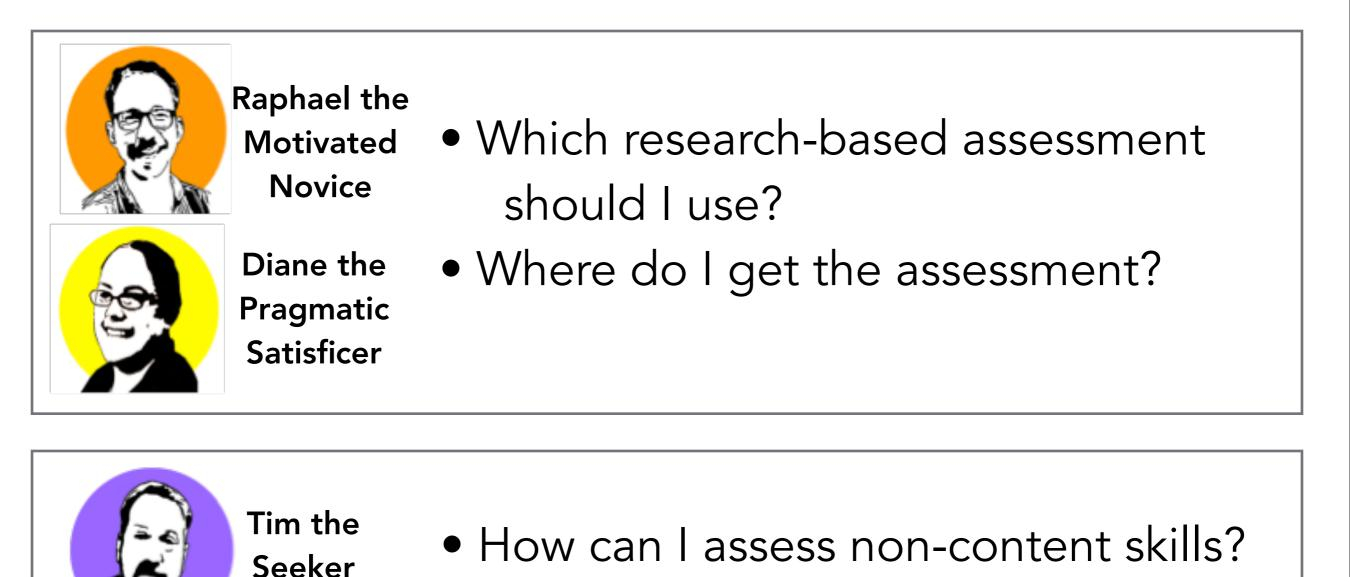
Tim's Questions



Tim the Seeker

- How can I assess non-content skills?
- How do the results in my department vary across different courses and instructors?
- Is there a gender gap on these assessments in my class?
 - What parts of my teaching really help my students learn?

Find an Assessment



Content

Force Concept Inventory (FCI)



Mechanics Content Knowledge (Kinematics, Forces) Introductory College

Multiple-choice, Pre/post

30 minutes

Representational Variant of the Force Concept Inventory (R-FCI)



Mechanics Content Knowledge (Kinematics, Forces)

Introductory College

Multiple-choice, Pre/post

30 minutes



Test of Understanding Graphs in Kinematics (TUG-K)

Mechanics Content Knowledge (Kinematics, Graphing) Introductory College

Multiple-choice, Pre/post

30 minutes

Beliefs / Attitudes



Colorado Learning Attitudes about Science Survey (CLASS)

Beliefs / Attitudes All levels Finc Assessment Focus

ent

Content knowledge

Problem-solving

Scientific Reasoning

Lab skills

Beliefs / Attitudes

Interactive Teaching

(20	۱n	to	nt	
`	~		5		

- 6

Format

	Any	
		Multiple-choice
		Multiple-response
		Short answer
		Pre / Post

Pre / Post
Agree / Disagree

Observational Protocol

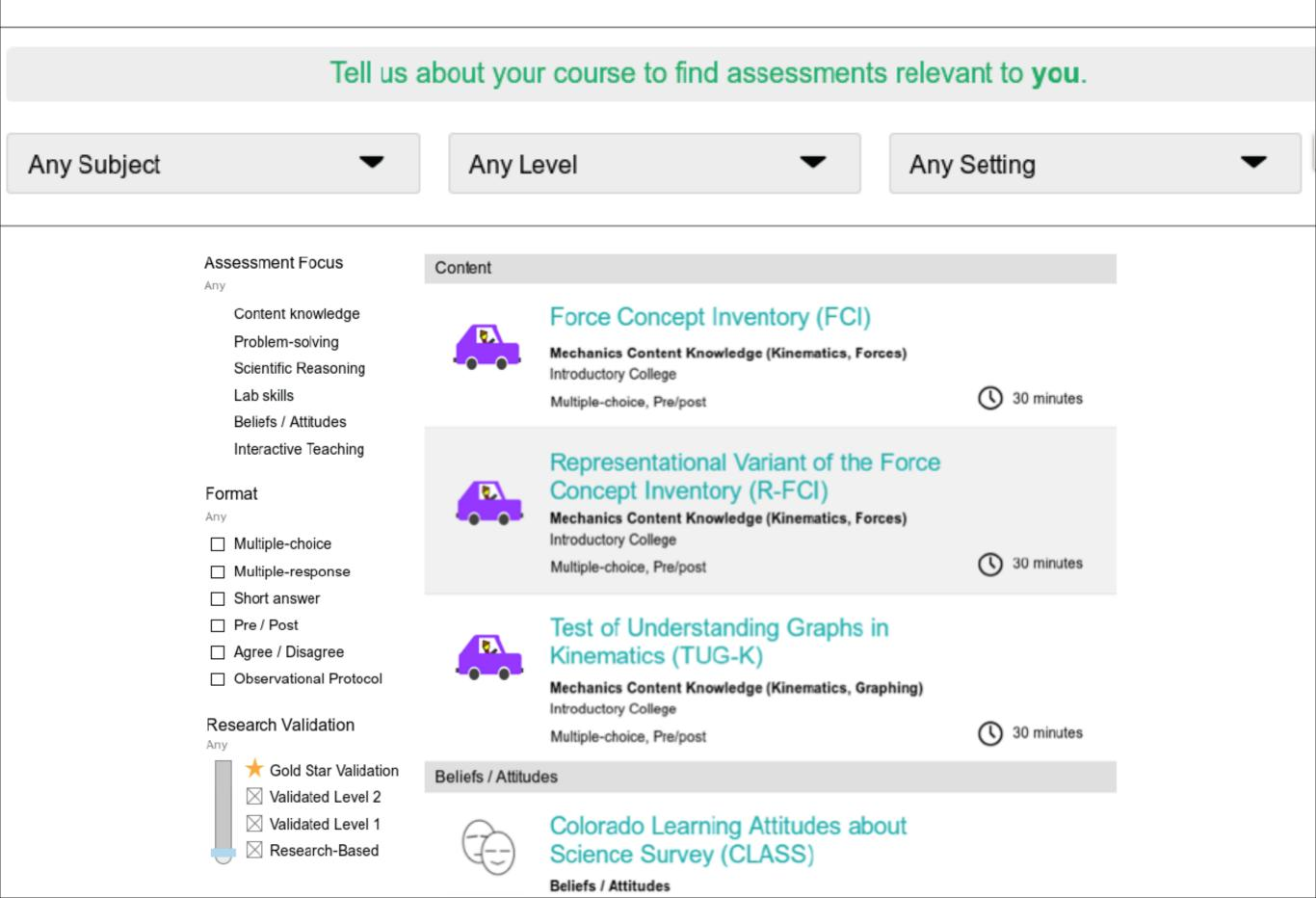
	Research Validation			
		★ Gold Star Validation		
Beliefs / /		🖂 Validated Level 2		
		🖂 Validated Level 1		
		\boxtimes Research-Based		

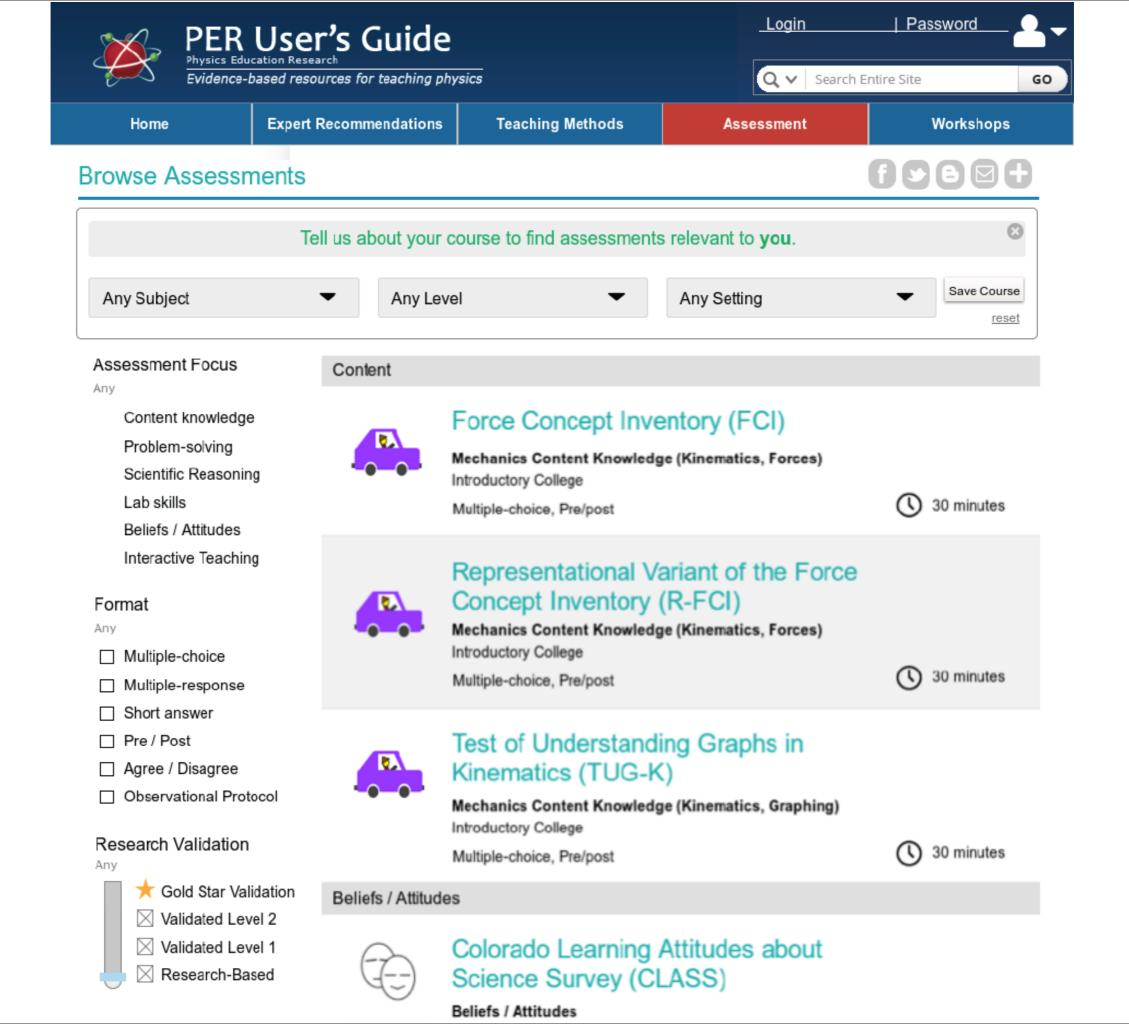
Beliefs / Attitudes

CI) s, Forces) CI) 30 minutes the Force s, Forces) CI) 30 minutes hs in s, Graphing) CI) 30 minutes

about

Find an Assessment





Learn about the Assessment



Raphael the Motivated Novice

- Which assessment should I use?
- Where do I get the assessment?



Diane the Pragmatic Satisficer • How should I administer the assessment?

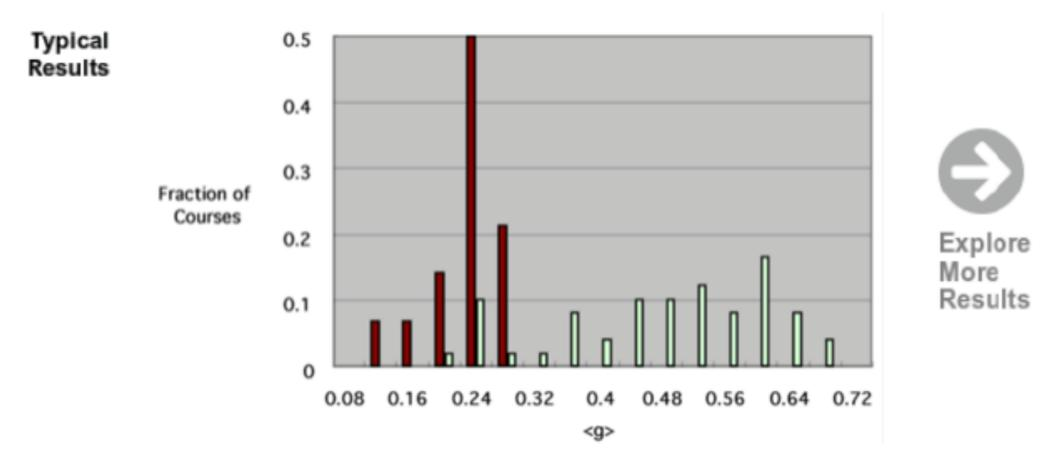
Tim the Seeker

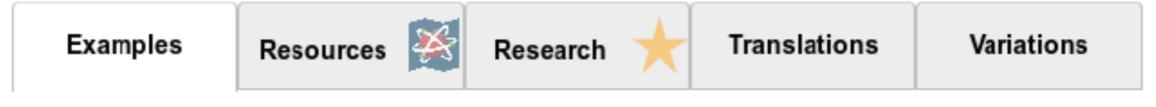
How can I assess non-content skills?

Force Concept Inventory (FCI)

developed by David Hestenes, Malcolm Wells, and Gregg Swackhamer http://modelinginstruction.org/researchers/evaluation-instruments/

- Format Multiple-choice, Pre/post
- Duration 30 minutes
 - Focus Mechanics Content Knowledge (Kinematics, Forces)
 - Level Introductory





Example Question 1

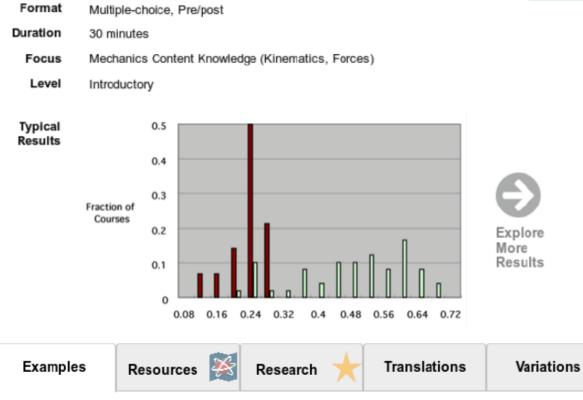
A book is at rest on a table top. Which of the following force(s) is(are) acting on the book?

- 1. A downward force due to gravity
- 2. The upward force by the table
- 3. A net downward force due to air pressure
- 4. A net upward force due to air pressure
- (A) 1 only
- (B) 1 and 2
- (C) 1, 2, and 3
- (D) 1, 2, and 4
- (E) none of these, since the book is at rest there are no forces acting on it.

Force Concept Inventory (FCI)

developed by David Hestenes, Malcolm Wells, and Gregg Swackhamer http://modelinginstruction.org/researchers/evaluation-instruments/





Example Question 1

A book is at rest on a table top. Which of the following force(s) is(are) acting on the book?

- 1. A downward force due to gravity
- 2. The upward force by the table
- 3. A net downward force due to air pressure
- 4. A net upward force due to air pressure

(A) 1 only

(B) 1 and 2

- (C) 1, 2, and 3
- (D) 1, 2, and 4

(E) none of these, since the book is at rest there are no forces acting on it.

Related Expert view all > Recomendations

Force Concept Inv

developed by David Hestenes, Mal http://modelinginstruction.org/res

Format	Multiple-c	Multiple-choice, Pre/post					
Duration	30 minute	30 minutes					
Focus	Mechanic	Mechanics Content Knowledge (F					
Level	Introducto	Introductory					
Typical Results	Fraction of Courses	0.5 0.4 0.3 0.2 0.1					
		0.08	0.16 0.24				
Example	es Re	esources	R				

Example Question 1

A book is at rest on a table top. Whic

- 1. A downward force due to
- 2. The upward force by the
- 3. A net downward force du
- A net upward force due t

(A) 1 only

(B) 1 and 2

(C) 1, 2, and 3

(D) 1, 2, and 4

(E) none of these, since the book is at

Best practices for administering concept inventories

Should I use the FCI or the FMCE?

Why use research-based assessment?

Related Assessments

Mechanics Baseline Test (MBT)

Force and Motion Conceptual Evaluation (FMCE

Related Teaching Methods

view all >

Modeling Instruction

Instruction organized around active student construction of conceptual and Examples



Research

Translations

Variations

FCI Implementation and Troubleshooting Guide



This guide covers all the information teachers would need to implement this assessment in their course. It also includes troubleshooting information and links to additional resources.

Examples

Resources





Translations

Variations



Gold Star Validation

This is the highest level of research validation. This indicates that the assessment instrument has been thoroughly validated and researched.

RESEARCH VALIDATION SUMMARY

Based on Research Into:

Student thinking

Studied Using:



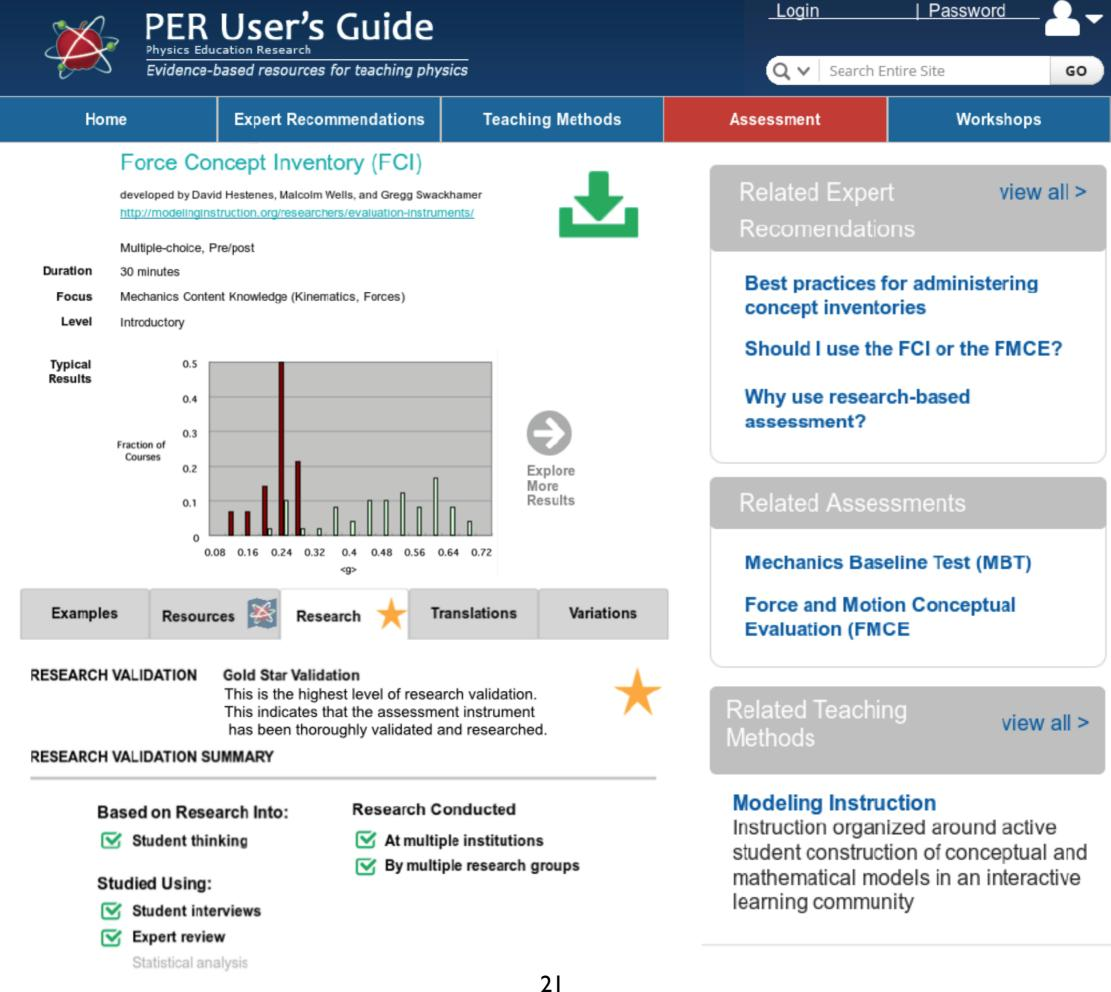


Expert review

Statistical analysis

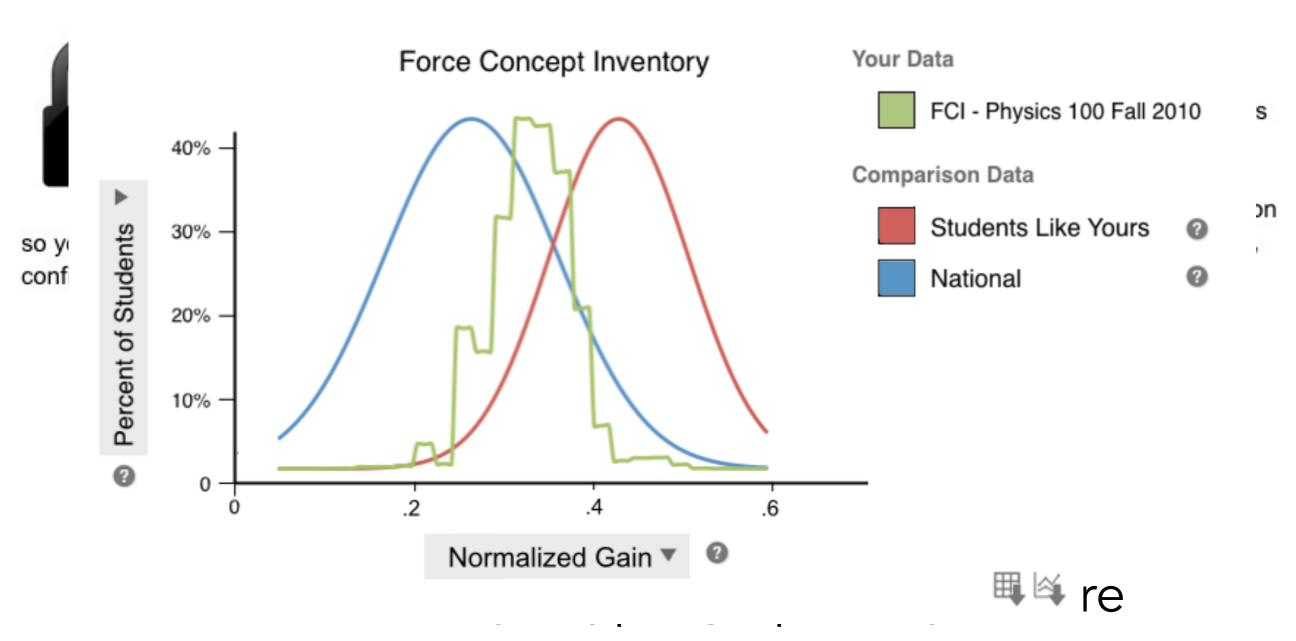
Research Conducted

- At multiple institutions
- Sy multiple research groups



and even guides to running your own workshop

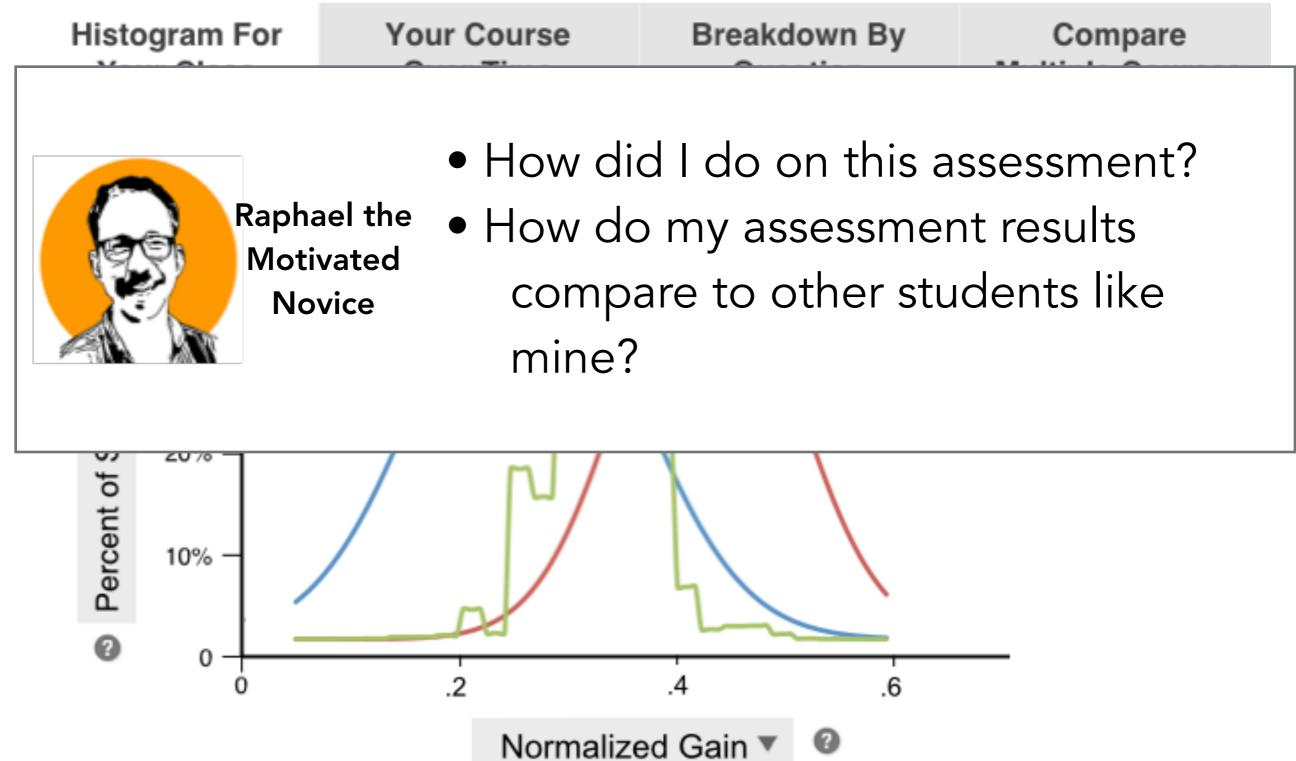
Visualize and Analyze Your Assessment Data



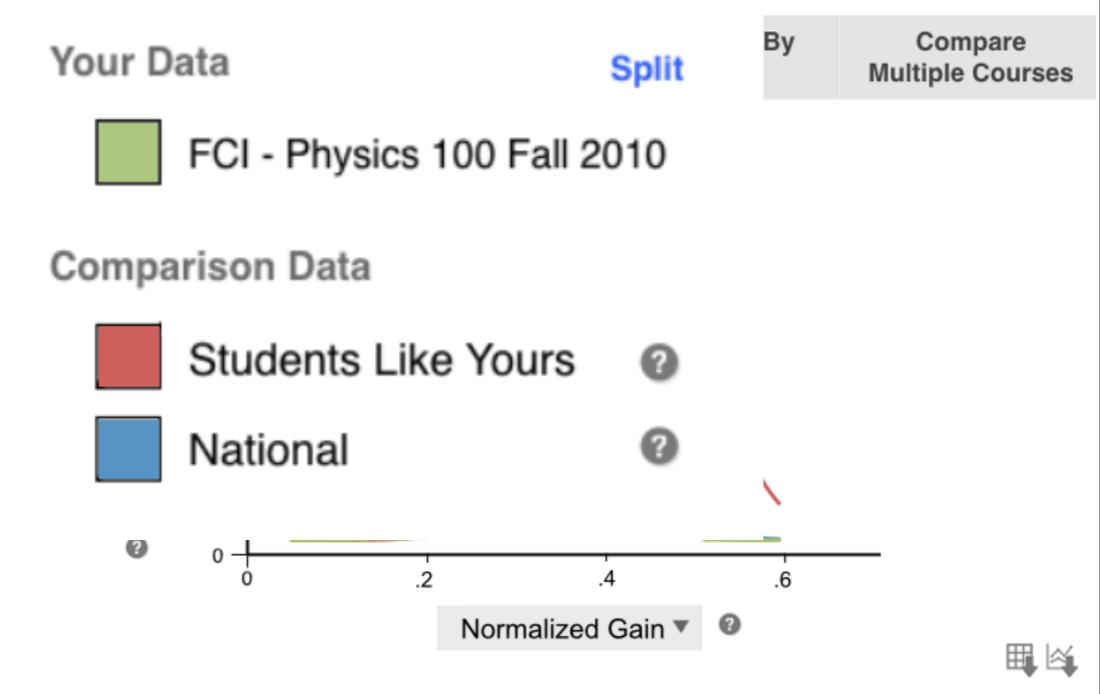
transformations

• We report on aggregate data

Visualize and Analyze Your Results



Visualize and Analyze Your Results



Summary


Your Data



Comparison Data



National



Your students' average normalized gain of 0.3 is similar to the national average but statistically lower than "students like mine". This means that students at similar institutions in similar course have higher gains than your students.

Courses taught using interactive engagement techniques have gains in the range from .18 to .66 with an average of . 48. Your normalized gain is in the lower end of this range.

Recommendations

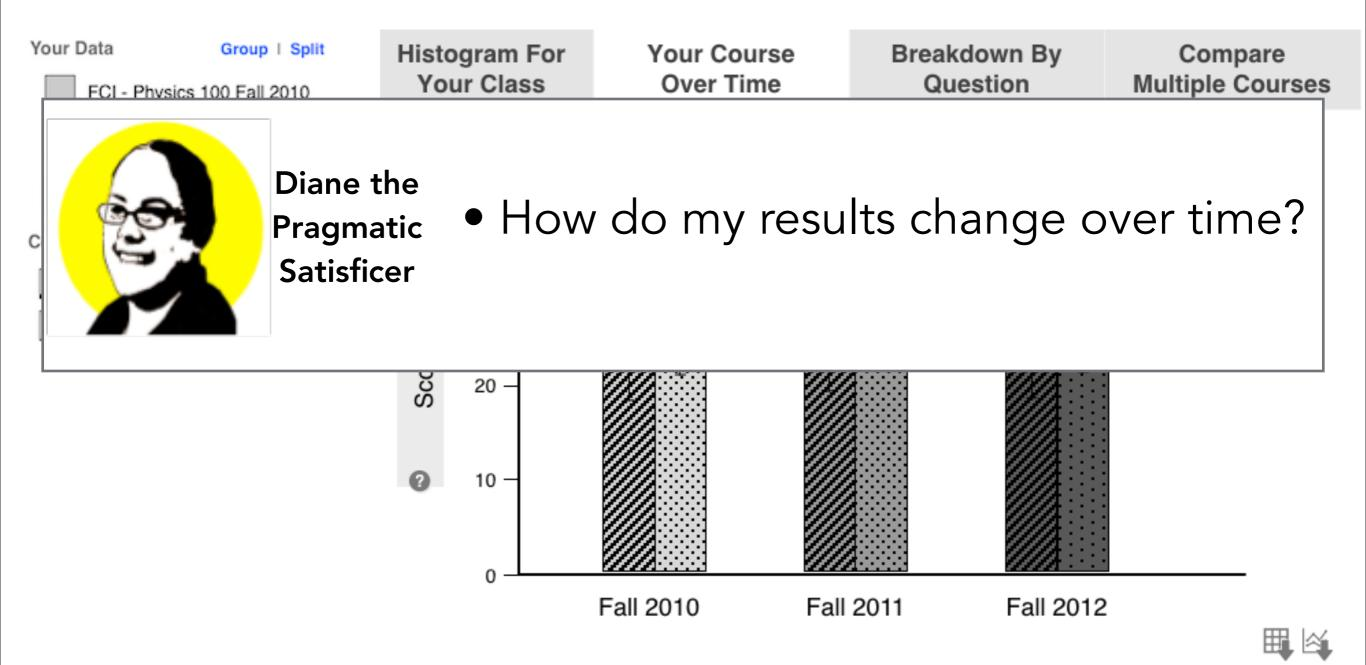
Large courses like yours that are taught using interactive engagement techniques tend to have higher normalized gains. The key to these methods is getting students actively engaged in constructing their own understanding and not just passively listening.

This can be accomplished in many ways. Popular methods that you could try include: <u>Peer Instruction</u>, <u>Phet</u> <u>Simulations</u>, <u>Interactive Lecture Demos</u> and <u>Just In Time</u> <u>Teaching</u>. ▦, 🖾

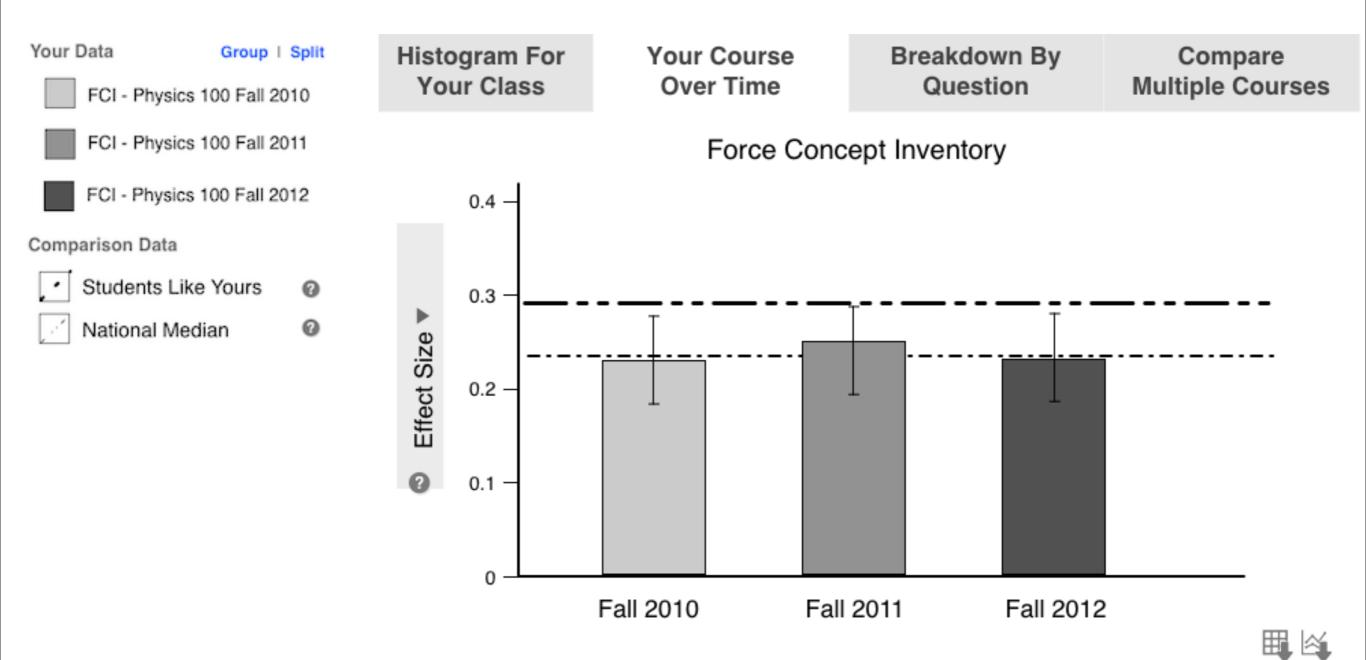
S

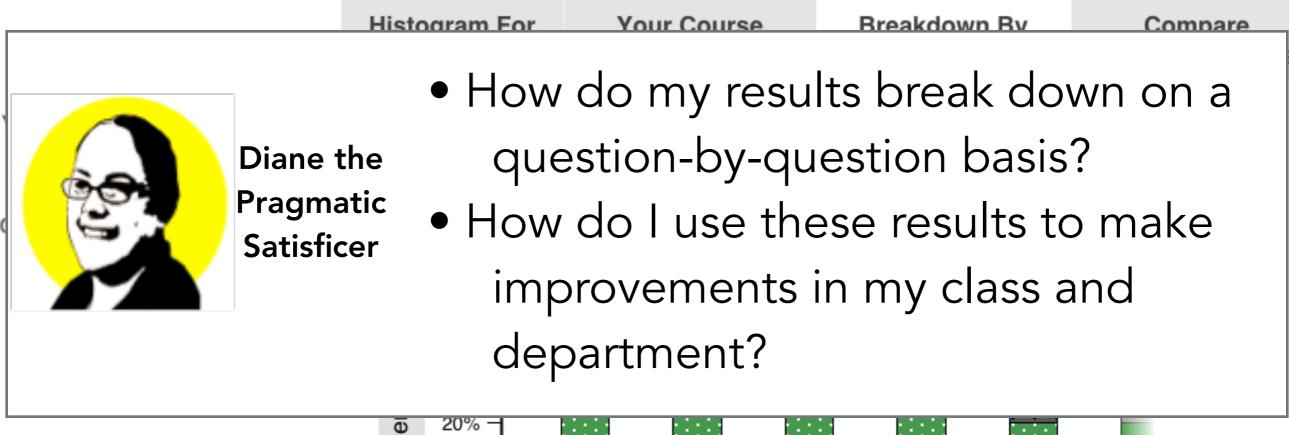
Compare Multiple Courses

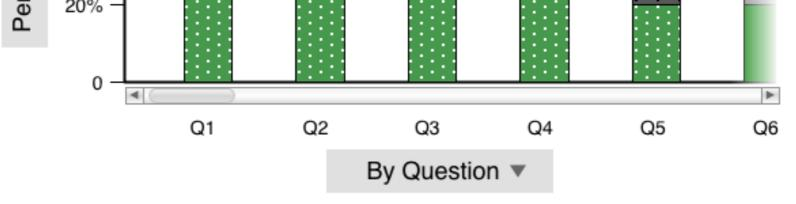
Your Results Over Time

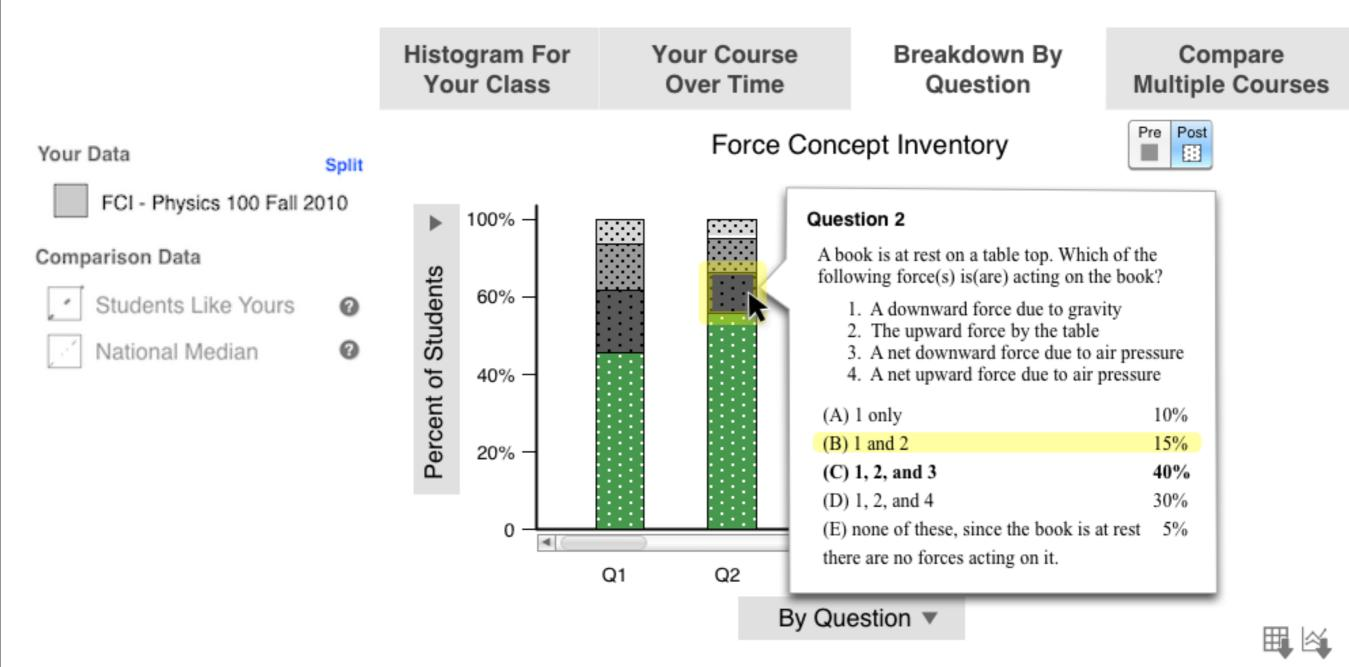


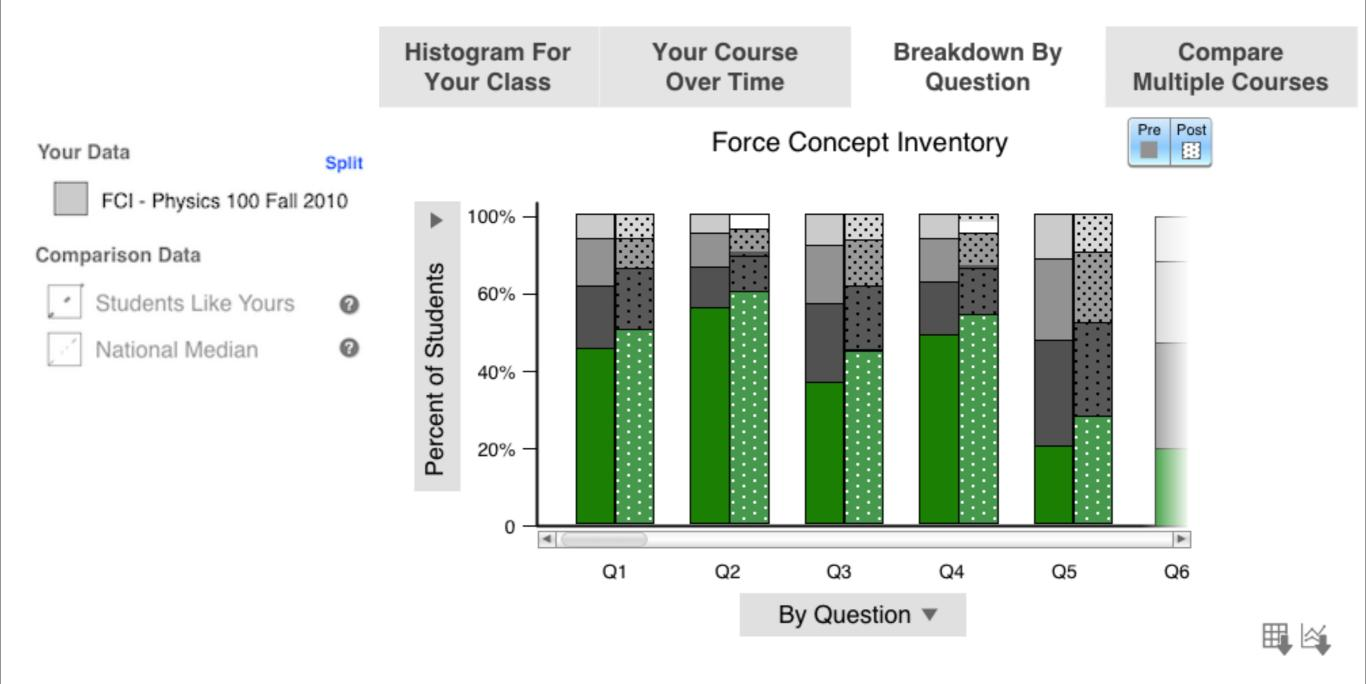
Your Results Over Time

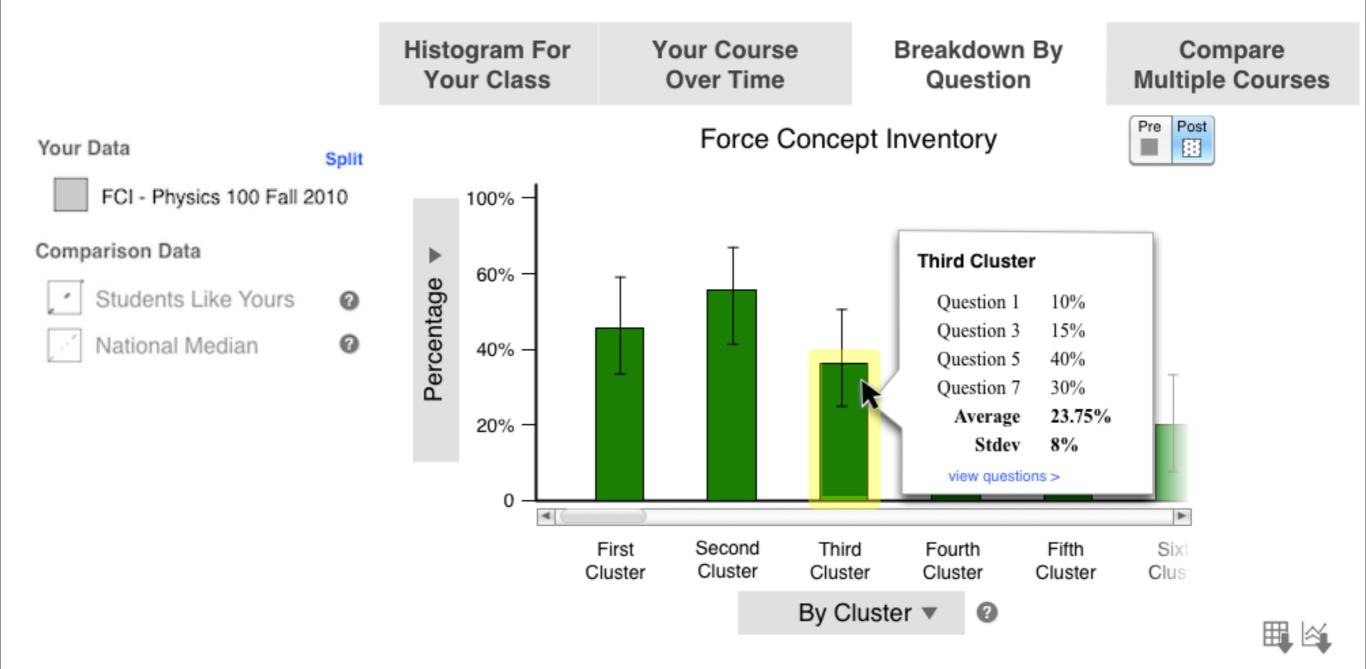




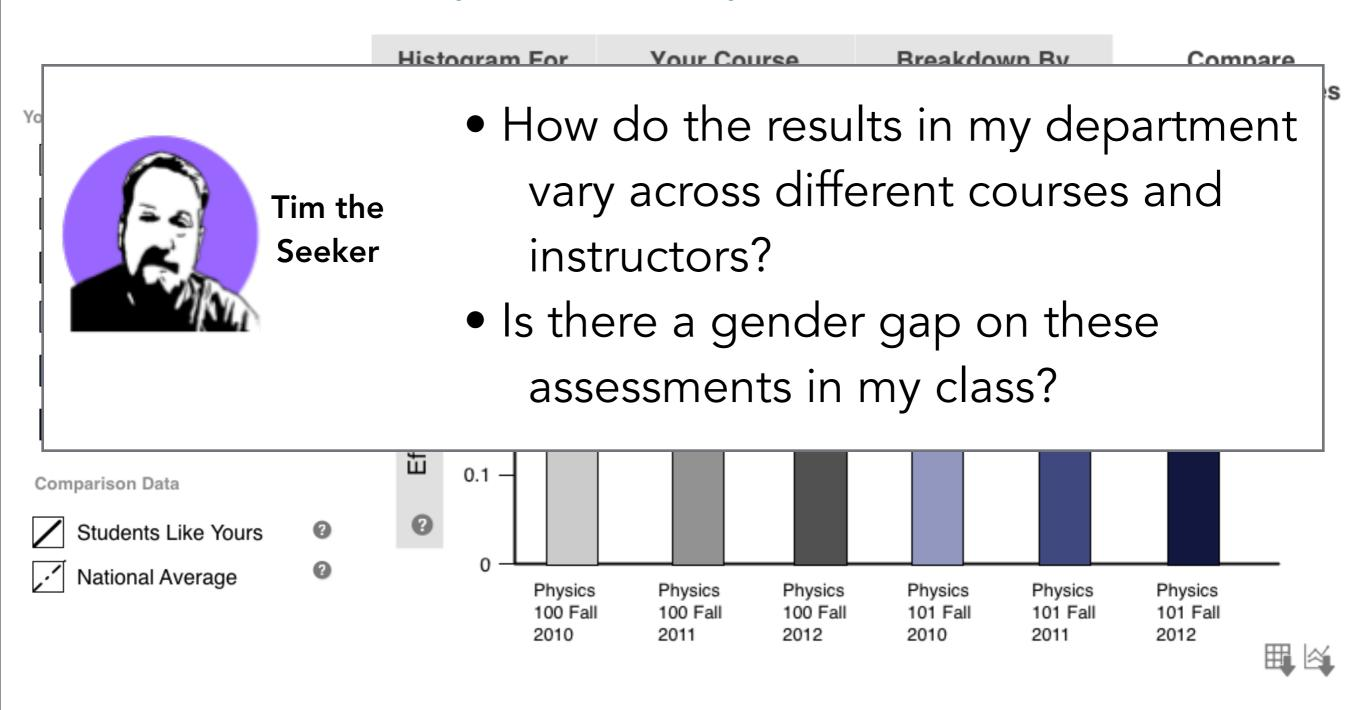


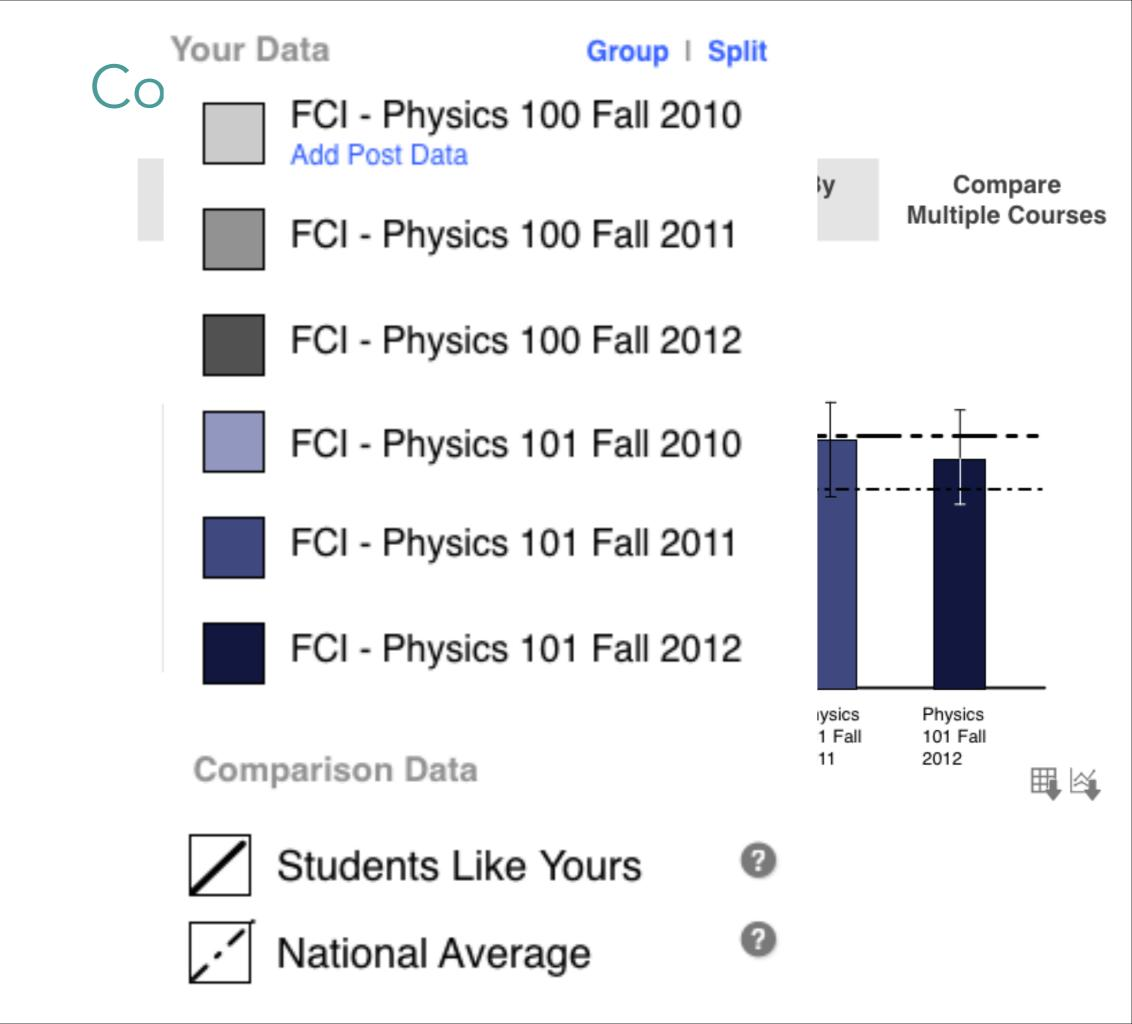




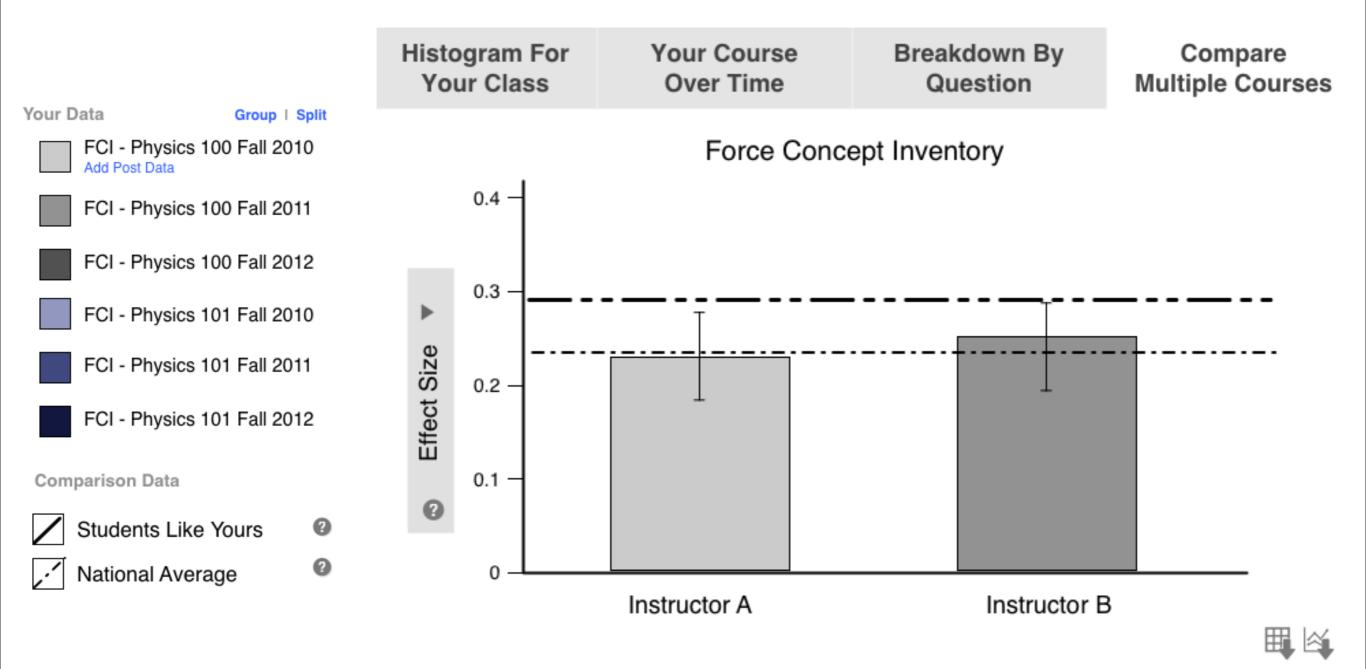


Compare Multiple Courses

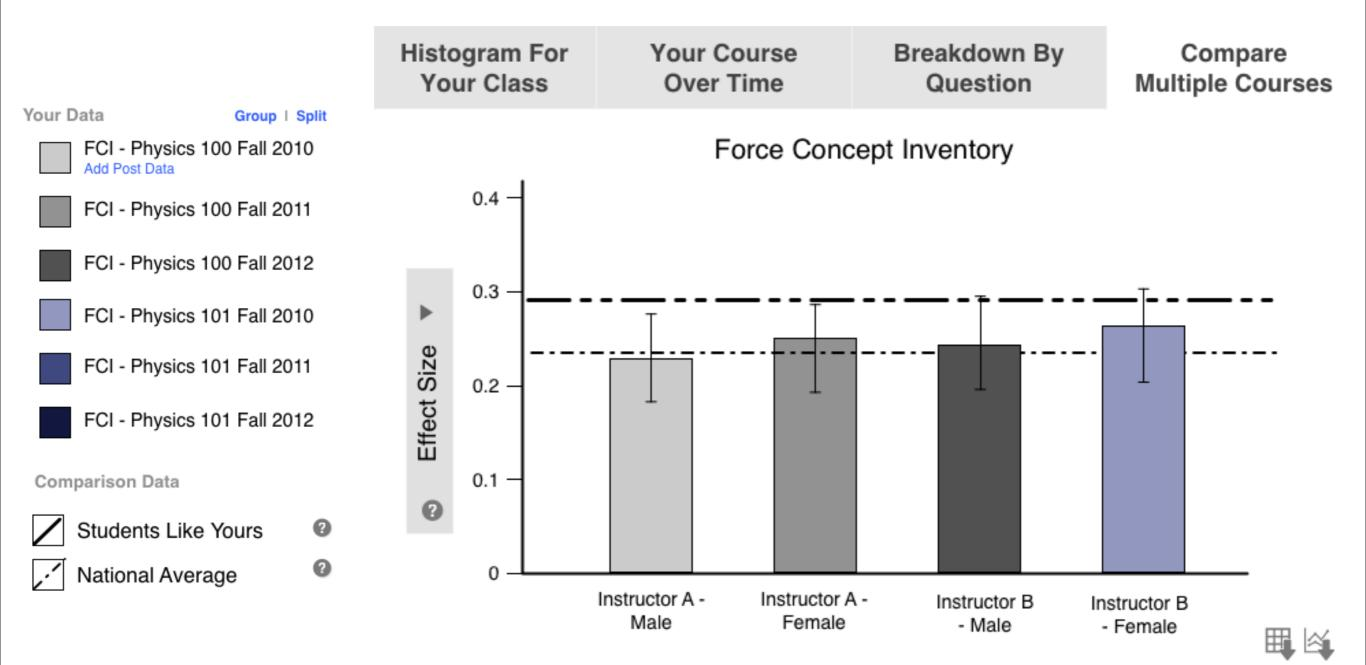




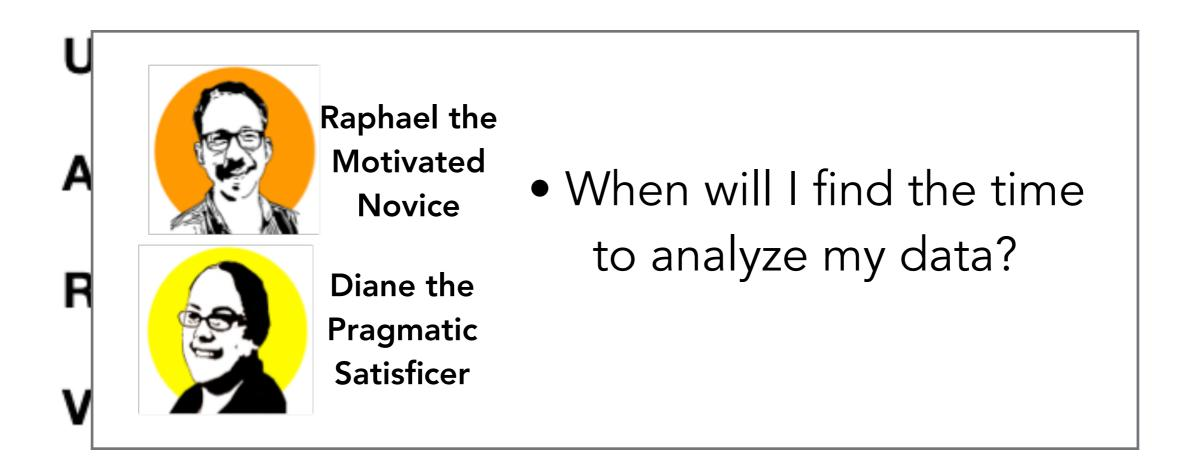
Compare Multiple Courses



Compare Multiple Courses



Upload Assessment Results



Physics 101.xml: fall2013 section 2

School	University of Central Flatland	
Instructor	Dr. Username	
Course	Create a new course	
Class	Create a new Class	
Assessment	Add an Assessment	

Course Details	;			8
Required to Visualize Your Class Data	Course Name: Course ID:	text	*	
	Course Level:	text	▼ *	
Analyze and Compare Data With Others Nationwide	Course Length:	## weeks		
	Hours per week:	text		
Help Improve Physics Education Worldwide				
	Prerequisite courses:	text	- O	
	Prerequisite math courses:	text	• •	
* required field			OK	Cancel

Physics 101.xml: fall2013 section 2

School	University of Central Flatland	•
Instructor	Dr. Username	•
Course	Phys 100	•
Class	Create a new Class	
Assessment	Add an Assessment	

Class Details

OK

Cancel

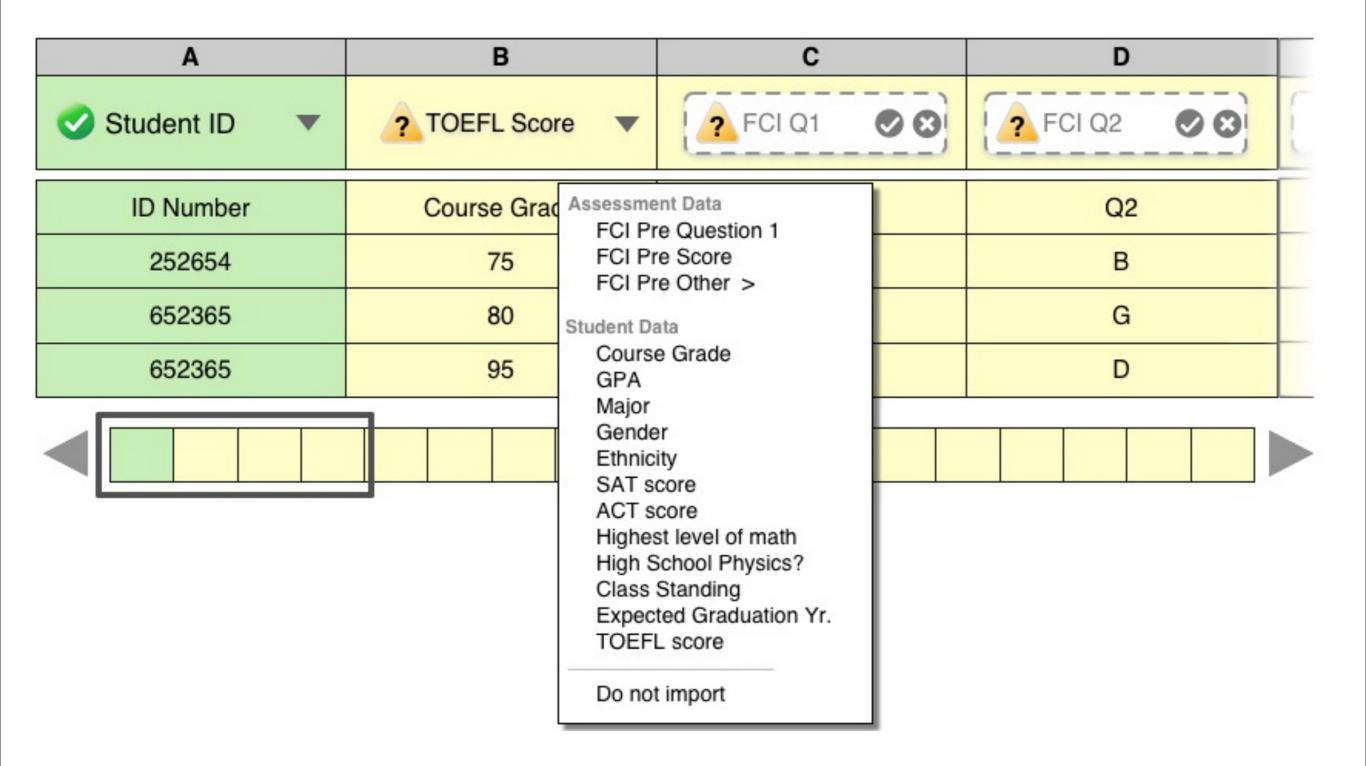
* Required to Visualize Semester/term class was taught: Year Your Class Data Semester Spring T T T Analyze and Compare Style of instruction: text Data With Others Nationwide Instructional Practices: Instructor lectures 30% Instructor lead whole class discussion 20% Students work together in small groups 20% Students work individually 15% Students present to the whole class 15% Other 0% Is there anything else we didn't ask you Please describe about that you think is important for characterizing your instructional practices? Hours/week taught by primary text instructor: Experience teaching this course: ## years T Ŧ

Physics 101.xml: fall2013 section 2

School	University of Central Flatland	•
Instructor	Dr. Username	•
Course	Phys 100	•
Class	Spring 2013	•
Assessment	FCI Pre and Post	•

Α	В	С	D
Student ID	? TOEFL Score	? FCI Q1 3	? FCI Q2
ID Number	Course Grade	Q1	Q2
252654	75	В	В
652365	80	С	G
652365	95	D	D

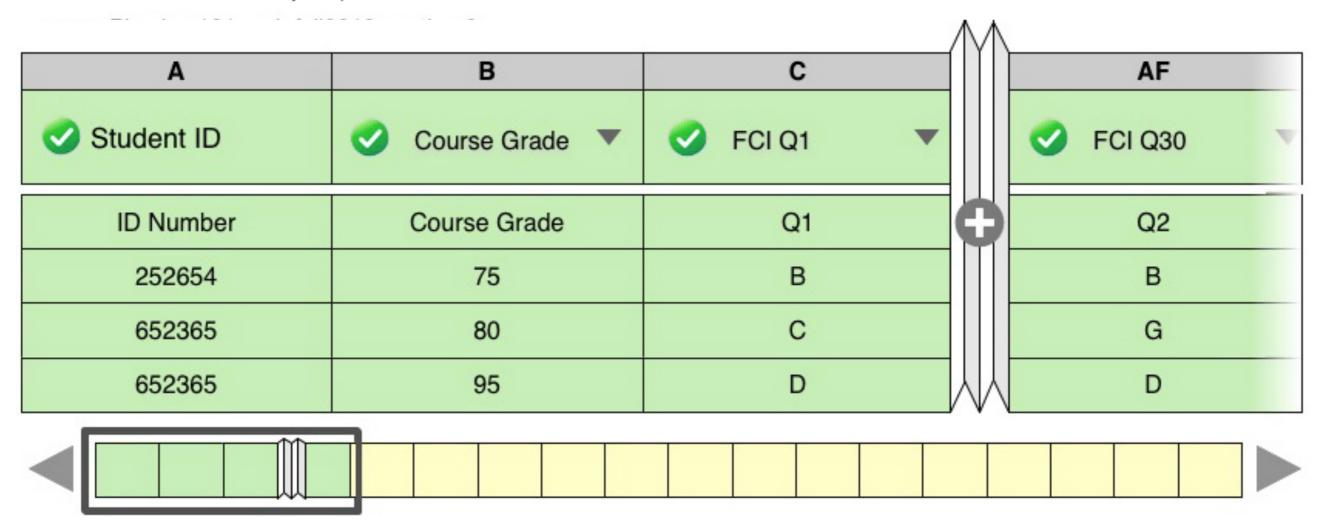
Α	В	С	D
Student ID 🔹	? TOEFL Score	? FCI Q1	? FCI Q2
ID Number	Course Grade	Q1	Q2
252654	75	В	В
652365	80	С	G
652365	95	D	D



Α	В	С	D
Student ID	🥑 Course Grade 🔻	? FCI Q1 🔊 🕄	? FCI Q2
ID Number	Course Grade	Q1	Q2
252654	75	В	В
652365	80	С	G
652365	95	D	D

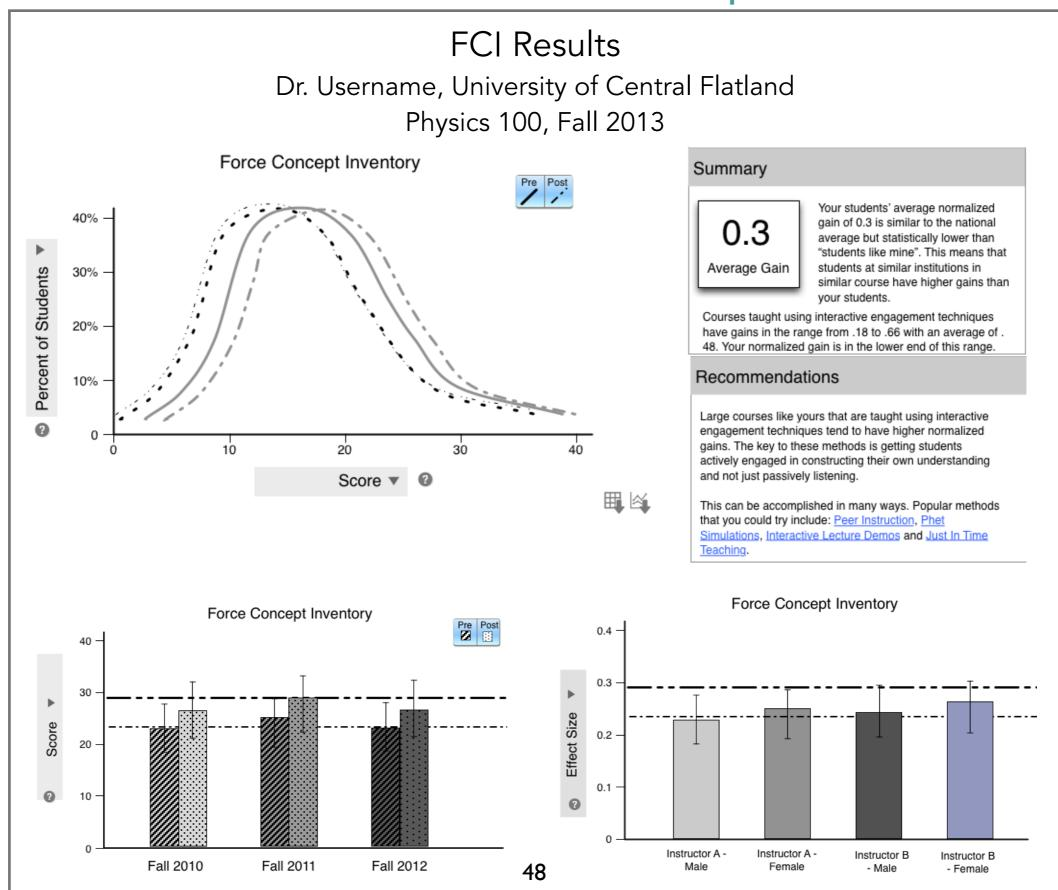
	It looks like Column B - AD are FCI Questions 2-30		
A Student ID	B Course Grade	SFCI Q1	Confirm columns B - AD?
ID Number	Course Grade	Q1	Q2
252654	75	В	В
652365	80	С	G
652365	95	D	D


Tell us about the file you uploaded





Download Your Report





Summer 2014: Beta Testing for Assessment Data Explorer Sign-up sheet circulating around room.

Fall 2014: Assessment Resources Live Email us to learn more: <u>smckagan@aapt.org</u>

Project Website: zaposa.com/home2/assessmentfor-faculty

